MARKET WRAP

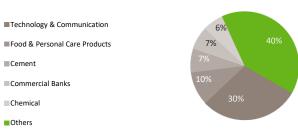


| KSE-100 Index | | KSE-All Index | | KSE-30 Index | | KMI-30 Index | | KMI-All Index | | |
|---------------|-----------|---------------|-----------|--------------|-----------|--------------|-----------|---------------|-----------|---------|
| | 256 mn | ▲ 0.90% | 1,084 mn | ▲ 0.83% | 129 mn | ▲ 0.93% | 143 mn | ▲ 0.70% | 540 mn | ▲ 0.48% |
| | 94,191.89 | 836.47 | 60,306.56 | 497.05 | 29,201.08 | 270.15 | 143,648.1 | 998.06 | 41,656.11 | 199.59 |

Market Summary

The stock market maintained its buying spree on Thursday and concluded the session in the green zone amid positive sentiments prevailing among the investors over several positive macroeconomic developments. The Benchmark KSE-100 index made an intra-day high and low at 94,289.97 (934 points) and 93,672.72 (317 points) respectively while closed at 94,191.89 by gaining 836.47 points. PKR in today's interbank depreciated by Rs 0.11 against USD and closed at Rs277.74. The value of shares traded during the day was Rs32.676 billion. Market capitalization stood at around Rs12.150 trillion. Overall, trading volumes for the day increased to 1084.04 million shares compared with Wednesday's tally of 806.29 million. WTL was the volume leader with 177.4 million shares, gaining Rs0.12 to close at Rs1.38. It was followed by HASCOLDEF with 59.2 million shares, gaining Rs1 to close at Rs8.21 and TBL with 47.9 million shares, gaining Rs1.34 to close at Rs15.81.

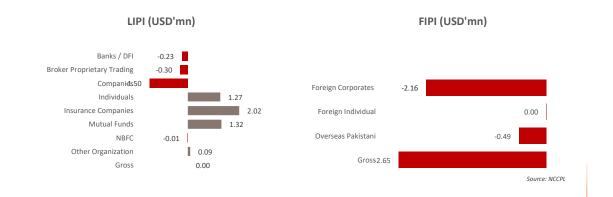
Overall Sector Turnover (%)



Source: PSX



Source: PSX



Abbasi and Company (Private) Limited

PORTFOLIO INVESTMENTS (SECTOR WISE)



(USD' mn)

| | | Cement | Banks | Fertilizer | Food | E&P | ОМС | Power | Tech | Textile | Others | Gross |
|-----------|----------------------------|--------|-------|------------|-------|-------|-------|-------|-------|---------|--------|-------|
| | Banks / DFI | -0.07 | -0.05 | -0.04 | 0.01 | 0.17 | 0.00 | 0.08 | 0.02 | -0.07 | -0.28 | -0.23 |
| | Broker Proprietary Trading | 0.04 | 0.01 | 0.07 | 0.03 | -0.93 | -0.15 | -0.02 | 0.45 | 0.01 | 0.19 | -0.30 |
| | Companies | 0.01 | -0.70 | 0.09 | 0.02 | -0.41 | 0.01 | -0.03 | -0.15 | 0.04 | -0.38 | -1.50 |
| LIPI | Individuals | 0.73 | -0.12 | -0.25 | -0.04 | 0.60 | 0.31 | -0.43 | -0.02 | 0.01 | 0.47 | 1.27 |
| Portfolio | Insurance Companies | -0.33 | 1.13 | 0.13 | 0.02 | 0.33 | 0.10 | 0.31 | 0.05 | 0.00 | 0.27 | 2.02 |
| | Mutual Funds | -0.61 | 1.45 | 0.13 | 0.13 | 0.33 | -0.03 | 0.10 | -0.08 | 0.03 | -0.11 | 1.32 |
| | NBFC | 0.01 | -0.00 | - | 0.00 | - | -0.00 | 0.00 | -0.00 | 0.00 | -0.03 | -0.01 |
| | Other Organization | -0.02 | 0.00 | -0.02 | -0.01 | 0.02 | 0.02 | -0.00 | 0.08 | 0.02 | 0.02 | 0.09 |
| | LIPI Total | -0.25 | 1.71 | 0.10 | 0.16 | 0.13 | 0.26 | 0.01 | 0.35 | 0.04 | 0.15 | 2.65 |

(USD' mn)

| | | | Cement | Banks | Fertilizer | Food | E&P | ОМС | Power | Tech | Textile | Others | Gross |
|--|--------------------------|--------------------|--------|-------|------------|-------|-------|-------|-------|-------|---------|--------|-------|
| | | Foreign Corporates | 0.30 | -1.59 | -0.19 | -0.00 | -0.35 | -0.14 | 0.07 | -0.05 | -0.01 | -0.19 | -2.16 |
| | FIPI Portfolio | Foreign Individual | - | - | -0.00 | 0.00 | 0.00 | 0.00 | - | 0.00 | - | -0.00 | -0.00 |
| | | Overseas Pakistani | -0.06 | -0.12 | 0.10 | -0.16 | 0.22 | -0.12 | -0.08 | -0.30 | -0.03 | 0.05 | -0.49 |
| | | Total | 0.25 | -1.71 | -0.10 | -0.16 | -0.13 | -0.26 | -0.01 | -0.35 | -0.04 | -0.15 | -2.65 |

Source: NCCPL

Abbasi and Company (Private) Limited

INSIDER TRANSACTIONS



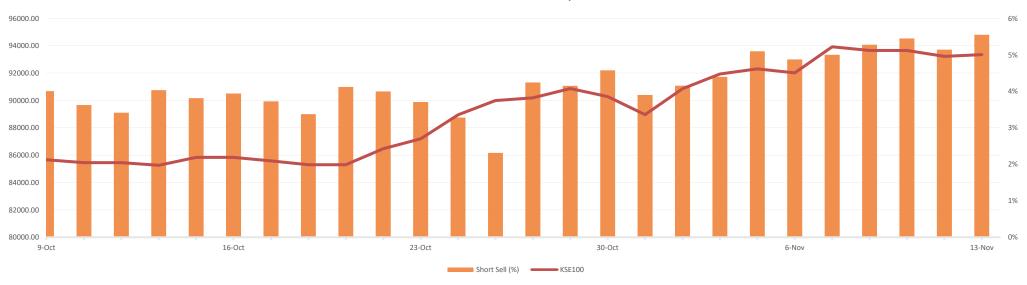
| Sr. No. | Transaction Date | Symbol | Insider Name | Designation | Buy | Sell | Avg. Rate | Net Shares | Net Value |
|---------|------------------|--------|-----------------------------|-------------------------|---------|------|-----------|------------|------------|
| 1 | 14/Nov/24 | CCM | SHAMEEN AZFAR | Independent Director | 1,926 | - | 51.10 | 1,926 | 98,419 |
| 2 | 14/Nov/24 | HINOON | Mr. Tariq Wajid | Independent Director | 126 | - | 889.00 | 126 | 112,014 |
| 3 | 13/Nov/24 | SIEM | Siemens AG, Germany | Substantial Shareholder | 14,669 | - | 1,516.00 | 14,669 | 22,238,204 |
| | 13/Nov/24 | TRSM | Faisal Abdul Sattar Pakhali | Substantial Shareholder | 72,278 | - | 3.90 | 72,278 | 281,884 |
| | 13/Nov/24 | SSML | Yaqoob Habib | Substantial Shareholder | 122,803 | - | 9.50 | 122,803 | 1,166,629 |

Abbasi and Company (Private) Limited

FUTURES OPEN INTEREST



KSE-100 VS % Short Sell Of Total Open Interest



Wednesday, November 13, 2024

| Top 10 Short Sold Scrips | Short Sell Volume ('000) | % Of Open Interest | % Of Free Float | Last Day Short Sell Vol. ('000) | Change (%) |
|--------------------------|--------------------------|--------------------|-----------------|---------------------------------|------------|
| FFBL-NOV | 711 | 64.98% | 0.16% | 752 | 5.4% ▼ |
| SEARL-NOV | 2,611 | 52.50% | 1.02% | 1,837 | 42.1% ▲ |
| SSGC-NOV | 5,730 | 36.42% | 1.86% | 4,157 | - |
| ATRL-NOVB | 527 | 35.58% | 1.24% | 749 | 29.6% ▼ |
| PIAHCLA-NOV | 5,062 | 29.87% | 2.68% | 4,792 | 5.6% ▲ |
| FFC-NOV | 166 | 24.46% | 0.02% | 164 | 0.6% ▲ |
| DGKC-NOV | 1,205 | 23.21% | 0.55% | 1,324 | 9.0% ▼ |
| SNGP-NOV | 715 | 22.32% | 0.25% | 483 | 47.9% ▲ |
| AGHA-NOV | 2,015 | 19.70% | 0.67% | 1,329 | 51.6% ▲ |
| HUMNL-NOV | 1,457 | 19.36% | 0.26% | 1,483 | 1.8% ▼ |

DISCLAIMER

This report has been prepared by Abbasi & Company (Private) Limited and is provided for information purposes only. Under no circumstances, this is to be used or considered as an offer to sell or solicitation of any offer to buy. While reasonable care has been taken to ensure that the information contained therein is not untrue or misleading at the time of publication, we make no representation as to its accuracy or completeness and it should not be relied upon as such. From time to time, Abbasi & Company (Private) Limited and or any of its officers or directors may, as permitted by applicable laws, have a position, or otherwise be interested in any transaction, in any securities directly or indirectly subject of this report. This report is provided only for the information of professional advisers who are expected to make their own investment decisions without undue reliance on this report. Investments in capital markets are subject to market risk and Abbasi & Company (Private) Limited accepts no responsibility whatsoever for any direct or indirect consequential loss arising from any use of this report or its contents. In particular, the report takes no account of the investment objectives, financial situation, and needs of investors, who should seek further professional advice or rely upon their own judgment and accumen before making any investment. The views expressed in this report are those of Abbasi & Company (Private) Limited as a firm may have business relationships, including investment—banking relationships, with the companies referred to in this report. Abbasi & Company (Private) Limited does not act as a market maker in the securities of the subject company. Abbasi & Company (Private) Limited or any officers, directors, associates or close relatives do not have a financial interest in the securities of the subject company to a amount exceeding 1% of the value of the securities of the subject company (Private) Limited or any officers, directors, associates or close relatives are not currently serving

VALIDITY OF THE PUBLICATION OR REPORT

The information may be subject to change without notice, its accuracy is not guaranteed, it may be incomplete or condensed and it may not contain all material information concerning the company, jurisdiction or financial instruments referred to in this report. The valuations, opinions, estimates, forecasts, ratings or risk assessments herein constitutes a judgment as of the date of this report and were based upon several estimates and assumptions and are inherently subject to significant uncertainties and contingencies. It can be expected that one or more of the estimates on which the valuations, opinions, estimates, forecasts, ratings or risk assessments were based will not materialize or will vary significantly from actual results. Therefore, the inclusion of the valuations, opinions, estimates, forecasts, ratings or risk assessments described herein is not to be relied upon as a representation and/or warranty by Abbasi & Company (Private) Limited and/or its other associated and affiliated companies, that:

- I. Such valuations, opinions, estimates, forecasts, ratings or risk assessments or their underlying assumptions will be achieved, and
- II. There is any assurance that future results or events will be consistent with any such valuations, opinions, estimates, forecasts, ratings or risk assessments stated therein

DEFINITION OF TERMS

| TP | Target Price | DDM | Dividend Discount Model | FCF | Free Cash Flows |
|------|---------------------------|------|-------------------------|------|-------------------------|
| FCFE | Free Cash Flows to Equity | FCFF | Free Cash Flows to Firm | DCF | Discounted Cash Flows |
| PE | Price to Earnings Ratio | PB | Price to Book Ratio | BVPS | Book Value Per Share |
| EPS | Earnings Per Share | DPS | Dividend Per Share | ROE | Return of Equity |
| ROA | Return on Assets | SOTP | Sum of the Parts | JPB | Justified Price to Book |

Ratings are updated to account for any development impacting the economy/sector/company, changes in analysts' assumptions or a combination of these factors.

VALUATION METHODOLOGY

To arrive at our Target Price, Abbasi & Company (Private) Limited uses different valuation methods which include:

- I. Discounted Cash Flow Model
- II. Dividend Discount Model
- III. Relative Valuation Model
- IV. Sum of Parts Valuation

PREPARED BY

Muhammad Rashid Nawaz Phone: (+92) 42 38302028

Ext: 116

Email: haroon@abbasiandcompany.com

RESEARCH DEPARTMENT

6 - Shadman, Lahore Phone: (+92) 42 38302028; Ext: 116, 117 Email: research@abbasiandcompany.com web: www.abbasiandcompany.com

HEAD OFFICE

6 - Shadman, Lahore Phone: (+92) 42 38302028

Email: support@abbasiandcompany.com web: www.abbasiandcompany.com